
SFH 2716 A01

Chip LED

Silicon PIN Photodiode with V\u03b1 Characteristics





Applications

- Ambient Light Sensors

- Industrial Automation (Machine Controls, Light Barriers, Vision Controls)

Features:

- Package: clear epoxy
- Qualifications: The product qualification test plan is based on the guidelines of AEC-Q101-REV-C, Stress Test Qualification for Automotive Grade Discrete Semiconductors.
- ESD: 2 kV acc. to ANSI/ESDA/JEDEC JS-001 (HBM, Class 2)
- Spectral range of sensitivity: (typ) 350 ... 1000 nm
- Very small SMT package
- SMT package 0805, colorless clear resin, 2 mm x 1.25 mm x 0.8 mm
- Adapted to human eye sensitivity (V_i)

Ordering Information

Type	Photocurrent 1)	Photocurrent	Ordering Code
		typ.	
	$E_v = 1000 \text{ lx}$; white LED; $V_R = 5 \text{ V}$	$E_v = 1000 \text{ lx}$; white LED; $V_R = 5 \text{ V}$	
	I _P	I _P	
SFH 2716 A01	≥ 0.45 µA	0.57 μΑ	Q65112A0954



Maximum Ratings

Τ.	=	25	$^{\circ}C$
* A			\sim

Parameter	Symbol		Values
Operating Temperature	T _{op}	min. max.	-40 °C 100 °C
Storage temperature	T_{stg}	min. max.	-40 °C 100 °C
Reverse voltage	V_R	max.	16 V
ESD withstand voltage acc. to ANSI/ESDA/JEDEC JS-001 (HBM, Class 2)	V_{ESD}	max.	2 kV



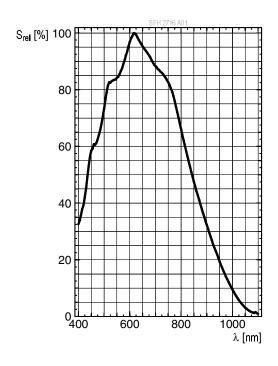
Characteristics

T_A = 25 °C

Parameter	Symbol		Values
Wavelength of max sensitivity	$\lambda_{_{ m S\ max}}$	typ.	620 nm
Spectral range of sensitivity	λ _{10%}	typ.	350 1000 nm
Radiant sensitive area	А	typ.	0.35 mm ²
Dimensions of active chip area	LxW	typ.	0.59 x 0.59 mm x mm
Half angle	φ	typ.	60 °
Dark current V _R = 5 V	I _R	typ. max.	0.01 nA 5 nA
Capacitance $V_R = 0 V$; $f = 1 MHz$; $E = 0$	C _o	typ.	28 pF

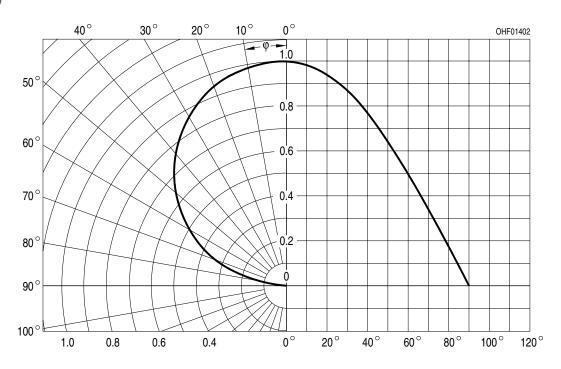
Relative Spectral Sensitivity 2), 3)

 $S_{rel} = f(\lambda)$



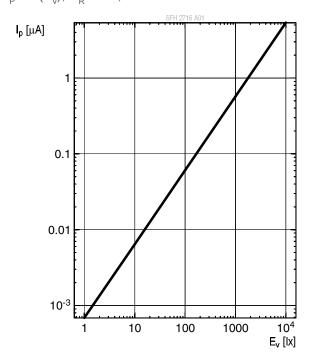
Directional Characteristics 2), 3)

$$S_{rel} = f(\phi)$$



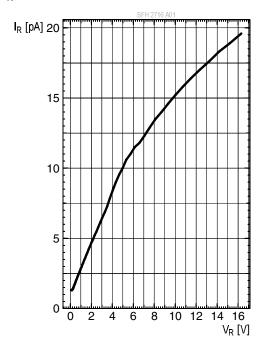
Photocurrent 2), 3)

$$I_P = f(E_v); V_R = 5V; \text{ white LED}$$



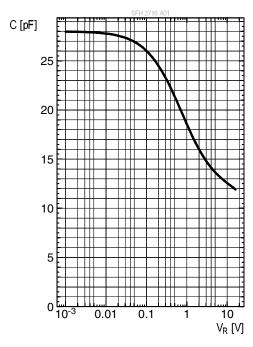
Dark Current 2), 3)

$$I_{R} = f(V_{R}); E = 0$$



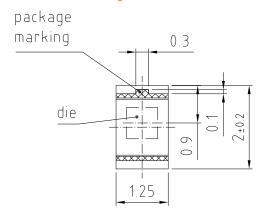
Capacitance 2), 3)

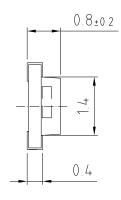
 $C = f(V_R)$; f = 1MHz; E = 0; $T_A = 25$ °C

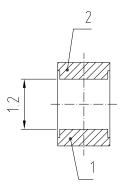




Dimensional Drawing 4)







general tolerance ± 0.1 lead finish Au 7777

C67062-A0256-A1..-02

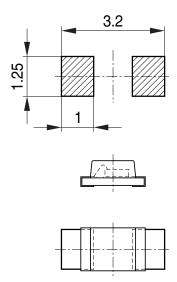
Further Information:

Approximate Weight: 4.0 mg

Package marking: Cathode

Pin	Description	
1	Anode	
2	Cathode	

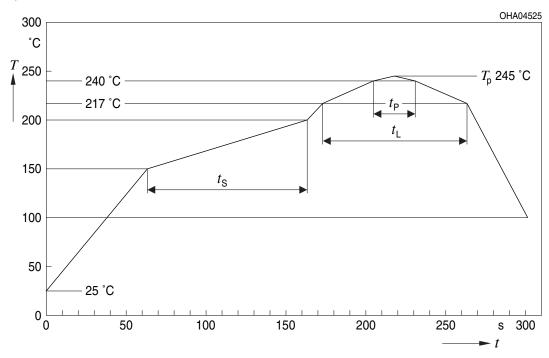
Recommended Solder Pad 4)



Bauteil positioniert Component location on pad OHFP2578

Reflow Soldering Profile

Product complies to MSL Level 3 acc. to JEDEC J-STD-020E



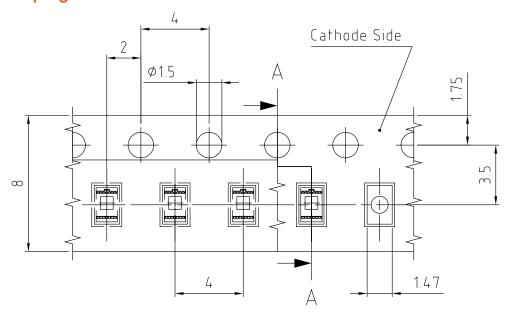
Profile Feature	Symbol	Pb	-Free (SnAgCu) Ass	sembly	Unit
		Minimum	Recommendation	Maximum	
Ramp-up rate to preheat*)			2	3	K/s
25 °C to 150 °C					
Time t _s	$t_{\scriptscriptstyle{S}}$	60	100	120	S
T_{Smin} to T_{Smax}					
Ramp-up rate to peak*)			2	3	K/s
T_{Smax} to T_{P}					
Liquidus temperature	T_{L}		217		°C
Time above liquidus temperature	$t_{\scriptscriptstyle L}$		80	100	S
Peak temperature	T_{P}		245	260	°C
Time within 5 °C of the specified peak temperature T _P - 5 K	t _P	10	20	30	S
Ramp-down rate*			3	6	K/s
T _P to 100 °C					
Time				480	S
25 °C to T _P					

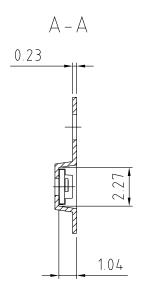
All temperatures refer to the center of the package, measured on the top of the component



^{*} slope calculation DT/Dt: Dt max. 5 s; fulfillment for the whole T-range

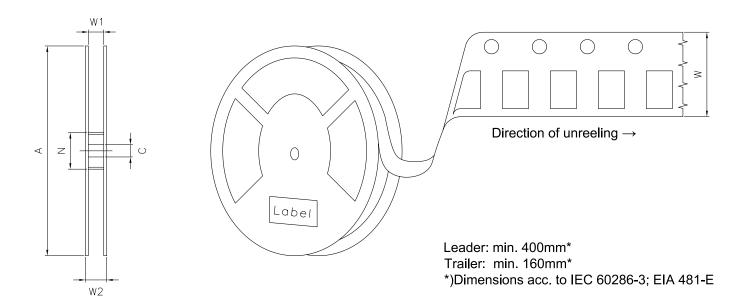
Taping 4)





C63062-A4309-B2-02

Tape and Reel 5)



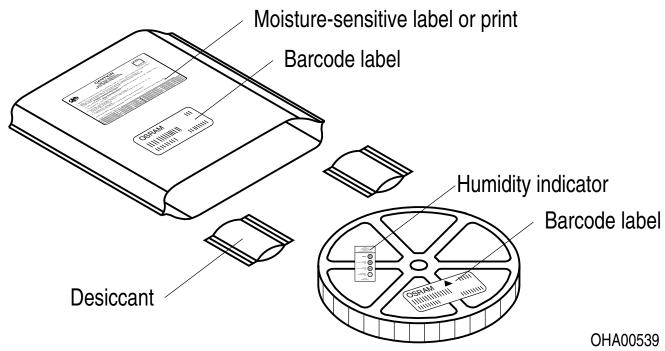
Reel Dimensions

Α	W	N_{\min}	W_1	$W_{2 \text{ max}}$	Pieces per PU
180 mm	8 + 0.3 / - 0.1 mm	60 mm	8.4 + 2 mm	14.4 mm	3000

Barcode-Product-Label (BPL)



Dry Packing Process and Materials 4)



Moisture-sensitive product is packed in a dry bag containing desiccant and a humidity card according JEDEC-STD-033.



Notes

The evaluation of eye safety occurs according to the standard IEC 62471:2006 (photo biological safety of lamps and lamp systems). Within the risk grouping system of this IEC standard, the device specified in this data sheet fall into the class **exempt group (exposure time 10000 s)**. Under real circumstances (for exposure time, conditions of the eye pupils, observation distance), it is assumed that no endangerment to the eye exists from these devices. As a matter of principle, however, it should be mentioned that intense light sources have a high secondary exposure potential due to their blinding effect. When looking at bright light sources (e.g. headlights), temporary reduction in visual acuity and afterimages can occur, leading to irritation, annoyance, visual impairment, and even accidents, depending on the situation.

Subcomponents of this device contain, in addition to other substances, metal filled materials including silver. Metal filled materials can be affected by environments that contain traces of aggressive substances. Therefore, we recommend that customers minimize device exposure to aggressive substances during storage, production, and use. Devices that showed visible discoloration when tested using the described tests above did show no performance deviations within failure limits during the stated test duration. Respective failure limits are described in the IEC60810.

For further application related information please visit www.osram-os.com/appnotes



Disclaimer

Attention please!

The information describes the type of component and shall not be considered as assured characteristics. Terms of delivery and rights to change design reserved. Due to technical requirements components may contain dangerous substances.

For information on the types in question please contact our Sales Organization.

If printed or downloaded, please find the latest version on the OSRAM OS website.

Packing

Please use the recycling operators known to you. We can also help you – get in touch with your nearest sales office. By agreement we will take packing material back, if it is sorted. You must bear the costs of transport. For packing material that is returned to us unsorted or which we are not obliged to accept, we shall have to invoice you for any costs incurred.

Product and functional safety devices/applications or medical devices/applications

OSRAM OS components are not developed, constructed or tested for the application as safety relevant component or for the application in medical devices.

OSRAM OS products are not qualified at module and system level for such application.

In case buyer – or customer supplied by buyer – considers using OSRAM OS components in product safety devices/applications or medical devices/applications, buyer and/or customer has to inform the local sales partner of OSRAM OS immediately and OSRAM OS and buyer and /or customer will analyze and coordinate the customer-specific request between OSRAM OS and buyer and/or customer.



Glossary

- Photocurrent: The photocurrent values are measured (by irradiating the devices with a homogenous light source and applying a voltage to the device) with a tolerance of ±11 %.
- Typical Values: Due to the special conditions of the manufacturing processes of semiconductor devices, the typical data or calculated correlations of technical parameters can only reflect statistical figures. These do not necessarily correspond to the actual parameters of each single product, which could differ from the typical data and calculated correlations or the typical characteristic line. If requested, e.g. because of technical improvements, these typ. data will be changed without any further notice.
- ³⁾ **Testing temperature:** TA = 25°C (unless otherwise specified)
- Tolerance of Measure: Unless otherwise noted in drawing, tolerances are specified with ±0.1 and dimensions are specified in mm.
- ⁵⁾ **Tape and Reel:** All dimensions and tolerances are specified acc. IEC 60286-3 and specified in mm.



SFH 2716 A01

Revision History				
Version	Date	Change		
1.3	2019-03-25	Product Image Applications Electro - Optical Characteristics (Diagrams)		
1.4	2020-08-17	Dimensional Drawing Schematic Transportation Box Dimensions of Transportation Box		
1.5	2020-09-21	Taping		
1.6	2021-06-10	Characteristics Electro - Optical Characteristics (Diagrams)		
1.7	2021-10-01	Brand		



Published by OSRAM Opto Semiconductors G Leibnizstraße 4, D-93055 Regensburg www.osram-os.com © All Rights Reserved.

Published by OSRAM Opto Semiconductors GmbH EU RoHS and China RoHS compliant product

此产品符合欧盟 RoHS 指令的要求; 按照中国的相关法规和标准,不含有毒有害物质或元素。



